

Page -3-1-2



31.710 Hook model door holder For medium to heavy doors; 316 stainless steel Distance 60 mm / 2 3/8". With spring loaded catch

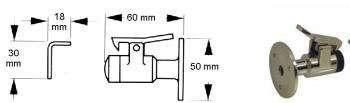
- 31.712 Hook model door holder For medium to heavy doors; 316 stainless steel Distance 86 mm / 3 3/8". With spring loaded catch
- 31.713 Hook model door holder For medium to heavy doors; 316 stainless steel Distance 102 mm / 4 inch. With spring loaded catch
- 31.714 Hook model door holder For medium to heavy doors; 316 stainless steel 90 degree Angle distance 50 mm / 2". With spring loaded catch
- Hook model door holder (236) 31.236 For medium to heavy doors; Distance 65 mm \sim 2 1/2" Chrome Plated Brass



#31.236 Door holder with hook

- 31.36A Hook model door holder (236A) For medium to heavy doors; Stainless steel Distance 95 mm \sim 3 3/4" Chrome Plated Brass
- 31.513 Hook model door holder (2513) For light doors Distance 42 mm \sim 1 5/8" Chrome Plated Brass





#31.710: Hook door holder spring loaded; Distance 60 mm or 2 3/8" STAINLESS STEEL



#31.712: Hook door holder spring loaded; Distance 86 mm or 3 3/8" STAINLESS STEEL

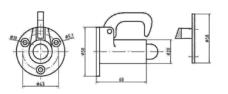


#31.713: Hook door holder spring loaded; Distance 102 mm or 4" STAINLESS STEEL



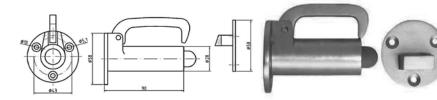


#31.714: As above; 90 degree angle; distance 50 mm C to C or 2" STAINLESS STEEL Spring loaded

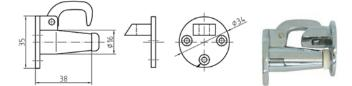




#31.236: Hook Door holder, Back to back side plates: Distance 65mm or 2 1/2"



#31.36A: Hook Door holder; Back to back side plates: Distance 95 mm \sim 3 $\frac{3}{4}$ ";



#31.513: Hook door holder; Distance 42 mm / I 5/8" Chrome Plated Brass

IZERWAREN INC. Tel.: **954-763-6686** Fax.: **954-522-6903** for Exceptional European Hardware



- Special Door Holders
- Rattle free and sea-water resistant

Door holder with hook #32.010

For heavy doors: 220 lbs Center buffer distance floor: 50 mm / 2" 4 ½" high x 3 1/8" long x 3 ½: wide Available in anodized aluminum and STAINLESS STEEL

- Bracket, piston and spring stainless steel
- floor mounted
- spring loaded
- with toggle for locking / non locking



32.010N

32.010K

#32.010N Cam without lock in open position #32.010K Cam with Key Lock allowing for dead locking in open and in closed position

#32.1610 bottom raising plate 20 mm

Door holder with hook #32.096

For heavy doors: 220 lbs Distance from wall: 140 mm / 5 1/2" 3 ¾" high x 5 ½" long x 2 3/8" wide Heavy anodized aluminum; bracket, piston and spring: stainless steel

- wall mounted •
- spring loaded
- with toggle for locking / non locking
- swivels 10 degrees to either side

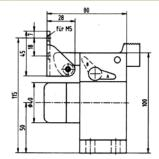
Door holder with hook #32.1012

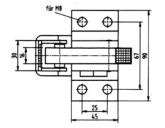
For heavy doors: 220 lbs Distance from wall: 140 mm / 5 1/2" 3 ¾" high x 5 ½" long x 2 3/8" wide Heavy anodized aluminum; bracket, piston and spring: stainless steel

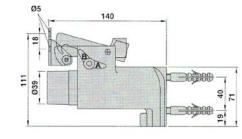
- wall mounted
- spring loaded
- with toggle for locking / non locking
- rigid wall mointed

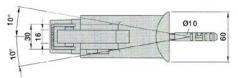
Push Model Door holder #32.047 Medium duty, for doors up to 50 kg. Floor mounted.

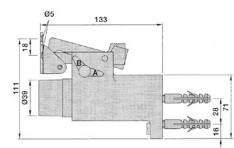
4 1/8" High x 2 ¾" Wide Available in aluminum Foot operated; Can be used exterior. Seawater resistant.





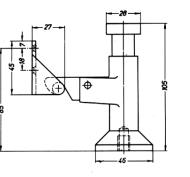








#32.1012 Spring loaded hook type door holder. Rigid wall mounted. Cam lock in open position. FINISH: ALUMINUM SILVER





#32.047 Push Type Door holder Floor mounted distance floor to hook: FINISH: ALUMINUM SILVER

#32.010 Spring loaded hook type door holder. Lock ing in open positison FÍNISH: **ALUMINUM OR STAINLESS STEEL** SEAWATER RESISTANT. 32.1610 bottom raising plate 20 mm Finish: Aluminum / black only.



#32.096 Spring loaded hook type door holder with 10 degree swivel. Lock in open position. FINISH: **ALUMINUM - SEAWATER RESISTANT**

Page 3-2